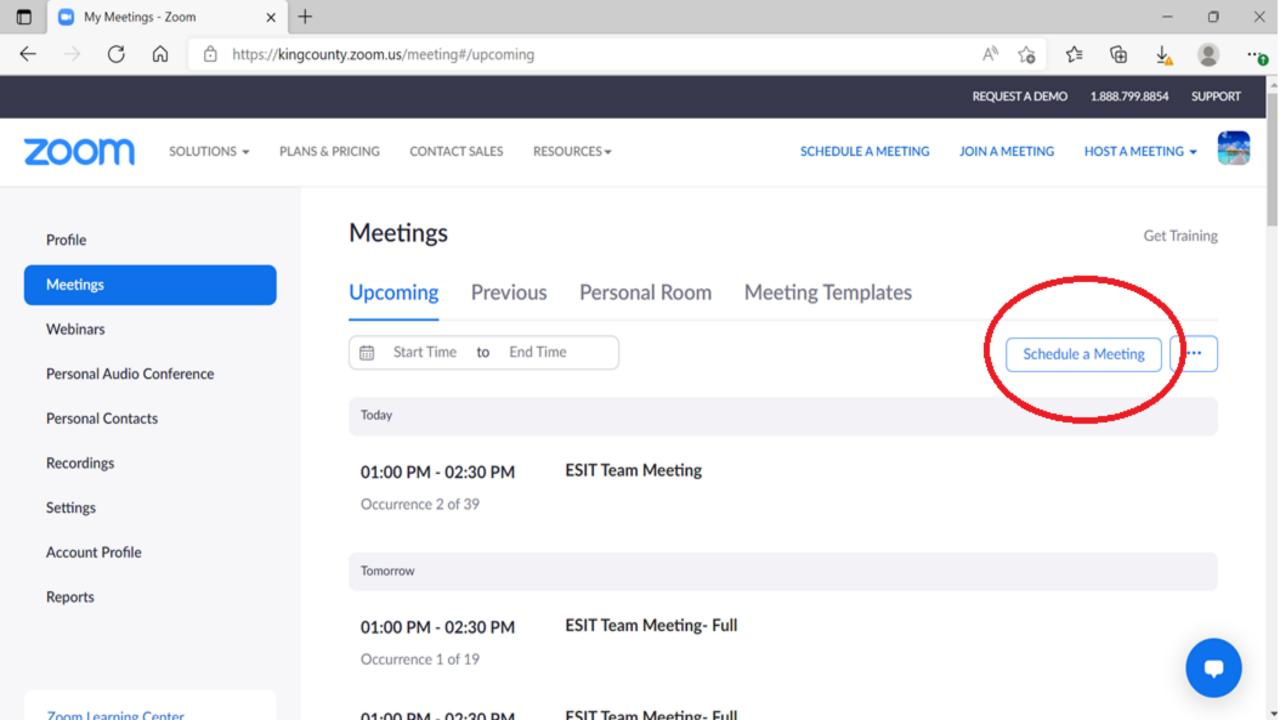
Working With Interpreters During Community Meetings Tips, Tools, and Best Practices

Tips, Tools, and Best Practices

- Do you have a contract with a language access organization? Find out the best way to book an interpreter.
- Schedule with an interpreters at least two weeks in advance
 - Simultaneous- interpretation at the same time you are speaking
 - Consecutive- you speak, they translate
 - Once scheduled, get the interpreters name and the email address they will be using to sign into zoom.
- Give your interpreter your meeting materials/agenda in advance
- Ask your interpreters and participant(s) that need interpretation to arrive 30
 minutes early to set up and do sound check
- Speak slowly during the meeting

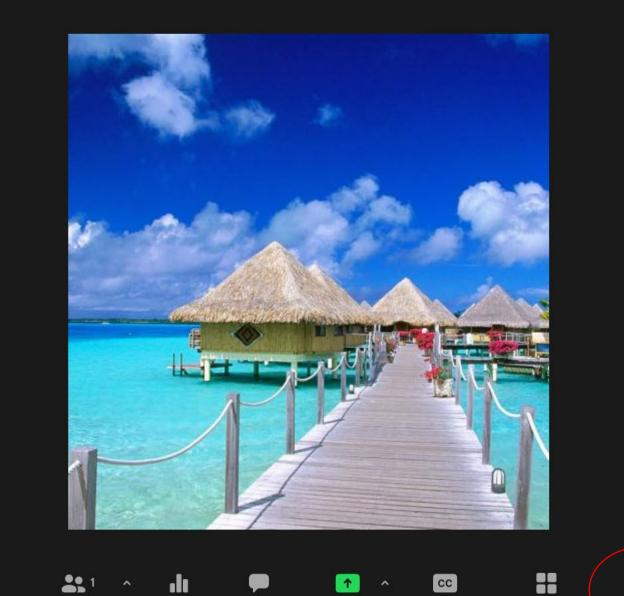




Profile	< Back to Meetings	
Meetings	Schedule Meeting	
Webinars Personal Audio Conference	Topic My Meeting	
Personal Contacts	+ Add Descr	ription
Recordings	When 🗇 04/11/2	2022 10:00 ~ AM ~
Settings Account Profile	Duration 1	✓ hr 0 ✓ min
Reports	Time Zone (GMT-7:00)	Pacific Time (US and Canada) v
		meeting
Zoom Learning Center	Registration Required	
Attend Live Training Video Tutorials	Meeting ID O Generate	Automatically O Personal Meeting ID 205 079 4239
Knowledge Base	Template Select a tem	nplate ~
	🔛 Waiting R	s who have the passcode can join the meeting
	Video Host Participant	on Image: on the original system is a system in the original system in the original system is a system in the original system in the orin the original system in the original system in the origin
	Audio C Telephone Dial from Uni	
	Options Show	
	Interpretation Select interpretation	erpretation languages. Select output channels below. You can assign interpreters at any time.
	Save	

dge Base	ate Select a template
Securi	ty Passcode 606234 Only users who have the passcode can join the meeting
	 Waiting Room Only users admitted by the host can join the meeting
Video	Host On Off Participant On Off
Audio	 ○ Telephone ○ Computer Audio ○ Both Dial from United States
Option	ns Show
Interp	retation Select interpretation languages. Select output channels below. You can assign interpreters at any time.
	john@company.com
	+ Add Interpreter

0





 \bullet

Security

Participants

Polls

Chat


End

 \bigoplus

Share Screen Live Transcript Breakout Rooms Interpretation

€

Reactions



Language interpretation	×	
Interpreter 1	×	
Search by name		
EN English ✓ ₹	~	
		A
+ Add Interpreter	Start	

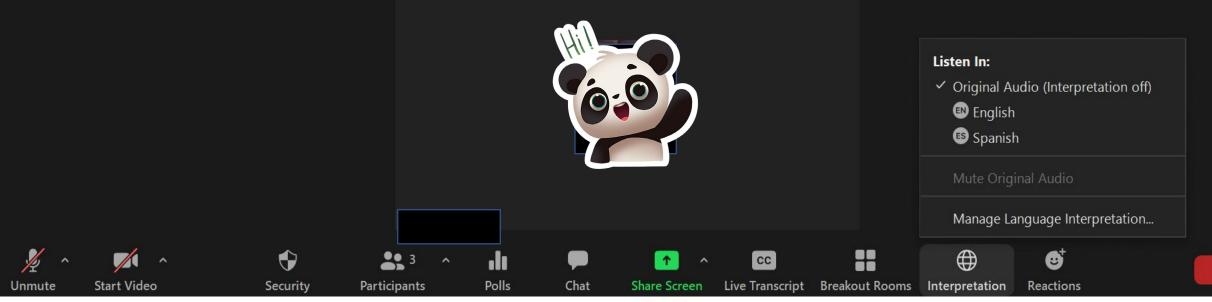
0

Wiew

Setup professional audio in <u>"Audio Settings"</u>



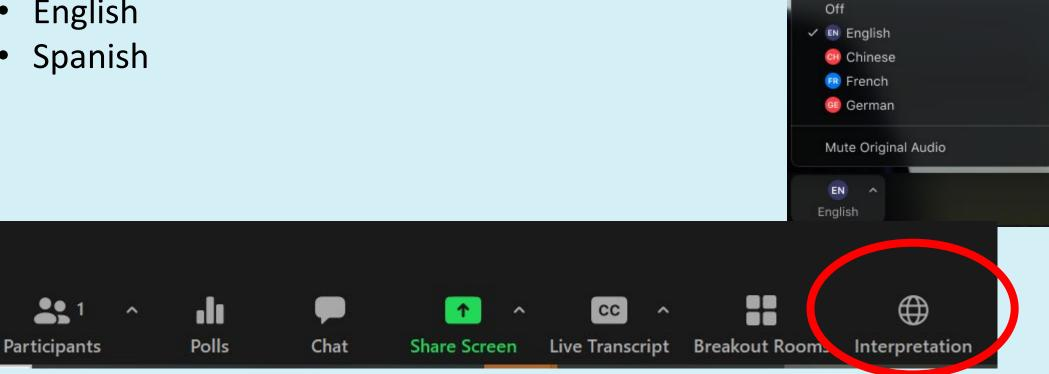






Please select a spoken language, here are our options:

- English
- •



Breakout Rooms



- If you create a breakout room, you will need to send interpreters and participant(s) speaking that language to the same room. Interpretation will then become consecutive.
- When they return to main room, you will need to pause to ensure that interpreters are set up and all participants are on the correct language channels.